

Variable Device mount functional module netlife light management

Device mount made of a galvanised, profiled steel sheet; surface with polyester resin enamel coating; with two rotary catches for rapid fitting in the mounting rail, for the integration of sensors and control unit in the light run; can be positioned variable on the mounting rail. Housing colour black RAL 9005; . Electrical connection by means of a 0.7m connection cable for variable device mount positioning in the light run with freely positionable phases. Light Control: netlife easy49; Regiolux Classification: netlife easy; Control signal: Switch; Number of control gear (max): 400W LED; Communication: Wired; Sensor technology: PIR - passive infrared; Installation height (min/max): 4m to 14m; Monitoring area: max. 30m x 4m; Remote control: 84501101203; Optional remote control: 84501101200 +App; App name: Steinel smart remote; Application: Industry, Logistics centres, Corridors, Garages; Function: Motion detection, Switch. When used with 7-pole rail, the contacts in the device mount must be reconnected. They are exchangeable, permit modernisation and reliably prolong the service life of the overall system.

CHARACTERISTICS

| Order number | 19150700494 |
|--------------------|---|
| EAN number | 4020863466023 |
| Commodity code | 85365080 |
| Certification mark | IP 20, Protection class I, F, HACCP DIN10500/Food/IFS-application-related suitability/BRC, Indoor, CE |
| Special properties | Advanced Services |

ELECTRICAL ENGINEERING

| Controller | easy49 |
|---------------|-----------|
| Mains voltage | 230V/50Hz |

MECHANICS

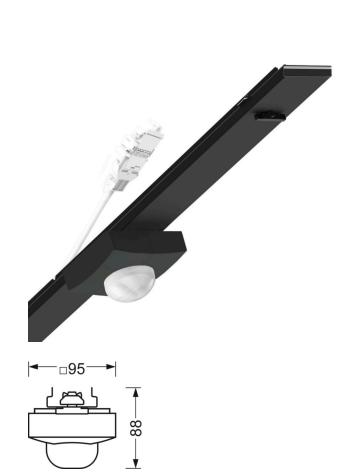
| Housing colour | black RAL 9005 |
|------------------------|---|
| Dimensions (LxWxH/DxH) | 765mm x 95mm x 88mm |
| Weight (net) | 0.9kg |
| Type of installation | Mounting rail system installation, Ceiling-mounted light structure, Pendant light structure |

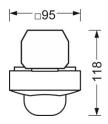
Dimensions

| Difficitorio | | | |
|--------------|--------|--------|--|
| L | 765 mm | Length | |
| В | 95 mm | Width | |
| Н | 88 mm | Height | |
| | | | |

DEEP-LINK

https://www.regiolux.de/en/article/19150700494



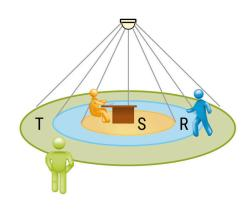




LC SYSTEM

CHARACTERISTICS

| netlife easy | |
|--|--|
| Switch | |
| 400W LED | |
| Wired | |
| PIR - passive infrared | |
| 4m to 14m | |
| 84501101203 | |
| 84501101200 +App | |
| Steinel smart remote | |
| Industry, Logistics centres, Corridors, Garages | |
| Motion detection, Switch | |
| | |



MONITORING AREA

| Mounting Height | 5m | 10m | 14m |
|----------------------|-----------|-----------|---------|
| Ø max. sitting[S] | - | - | - |
| Ø max. radial[R] | 13,5x3,5m | 27,5x3,5m | 30x3,5m |
| Ø max. tangential[T] | 13,5x3,5m | 27,5x3,5m | 30x3,5m |

